Reorder Density (RD) and Reorder Bufferoccupancy Density (RBD) : Metrics for packet reordering

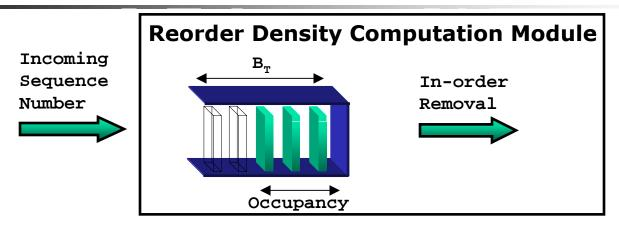
Anura P. Jayasumana

Nischal M Piratla, Abhijit Bare, Tarun Banka, Rick Whitner* & Jerry McCollom* Computer Networking Research Laboratory Colorado State University *Agilent Labs draft-jayasumana-reorder-density-03.txt IETF Meeting, San Diego, CA August 2, 2003

Revision History

- Reorder Buffer-occupancy Density (RBD)
 - The "Reorder Density" function defined in the previous draft is renamed RBD
 - New version of RBD is orthogonal to loss and duplication
 - First version of RBD useful from application point of view for recovery from reordering
- Reorder Density (RD) A comprehensive metric for reordering
 - Contains all information in ED (Early Density) and LD (Late Density)
 - Several useful properties including the ability to combine reorder information from subnets
 - Built in recovery features burst losses, very early packets etc.

Concept of RBD



- If a packet with a sequence number higher than the currently expected packet arrives, it is buffered.
- Packets are removed from the buffer, when they become inorder or when the buffer is full.
- Occupancy of the buffer is recorded after each arrival is processed.
- Size of the buffer (B_T) determines when a packet is considered lost or useless.

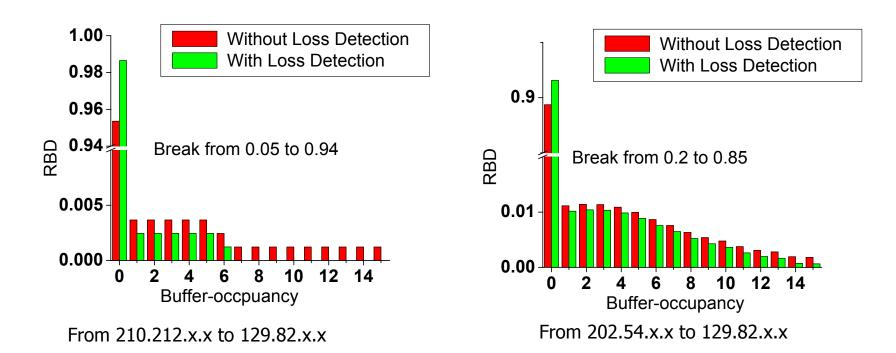
Concept of RBD

- Concern expressed at prior meeting:
 Dependency of metric on loss
- New version: Modify buffer-occupancies to ignore losses
 - if a packet does not arrive even after the buffer is full (go-back BT), or
 - lag by BT delay detecting losses (stay-back BT).

Salient Features of RBD

- New version: Orthogonal to loss and duplication
- Earlier version: Useful for application from the point of recovery at the destination, e.g., estimation of buffer allocation requirements
- Complexity:
 - Space complexity O(BT)
 - Computation complexity O(N)

RBD Measurements: With and Without Loss Detection



Packet Reordering

A: 1,2,<mark>8,3,4,5,6,7</mark>,9,10,11,...

B: 1,3,4,5,6,7,2,8,9,10,11,...

C: 1,2,4,3,5,6,7,8,9,10,11,...

Definition and Concept of RD

Packet Re	orde	ring:	$m (m + d_m)$					
Arrival	1	2	4	5	3	7	6	
Receive_index	1	2	3	4	5	6	7	
Displacement (d _m)	0	0	-1	-1	2	-1	1	

Reorder Event r(m, d_m): If the receive_index assigned to packet m is $(m+d_m)$, with $d_m \neq 0$ then a reordered event r(m, d_m) has occurred Earliness/Lateness: A packet is late if $d_m > 0$, and early if $d_m < 0$ Packet Reordering: Packet reordering is completely represented by the union of reorder events,

$$\mathsf{R} = \bigcup_{\mathsf{m}} \{ \mathsf{r}(\mathsf{m}, \mathsf{d}_{\mathsf{m}}) | \mathsf{d}_{\mathsf{m}} \neq 0 \}$$

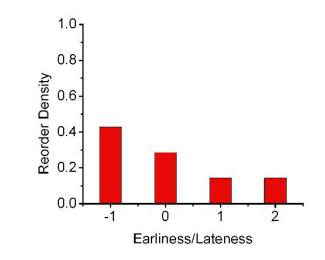
For the above sequence $R = \{(3, 2), (4, -1), (5, -1), (6, 1), (7, -1)\}$

Definition and Concept of RD

Ex. 1: No losses/ duplicates

Arrival	1	2	4	5	3	7	6
Receive_index	1	2	3	4	5	6	7
Displacement (d _m)	0	0	-1	-1	2	-1	1

Displacement (D)	-1	0	1	2
Frequency FLE[D]	3	2	1	1
Normalized Frequency RD[D]	3/7	2/7	1/7	1/7



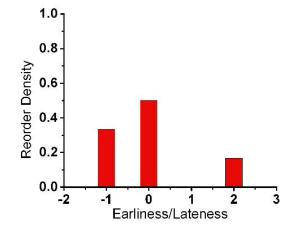
Concept of RD

Ex. 2: With packet duplication

Arrival	1	2	4	5	3	1	6
Receive_index	1	2	3	4	5	-	6
Displacement	0	0	-1	-1	2	-	0

-1 is duplicated

Displacement (D)	-1	0	1	2
Frequency FLE[D]	2	3	0	1
Normalized Frequency RD[D]	2/6	3/6	0	1/6

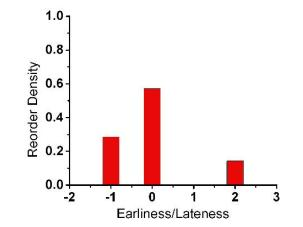


Concept of RD

Ex. 3: With packet loss, DT=2

Arrival	1	3	4	2	6	7	8	
Receive_index	1	2	3	4	6	7	8	
Displacement	0	-1	-1	2	0	0	0	

Displacement (D)	-1	0	1	2
Frequency FLE[D]	2	4	0	1
Normalized Frequency RD[D]	2/7	4/7	0	1/7



5 is lost

RD Definition

```
Let S[k] be a subset of R s.t
```

$$S[k] = \{r(m, d_m) | d_m = k\}$$

Then,

RD
$$[k] = |S[k]| / N'$$
 for $k \neq 0$

Where N ` is the total non-duplicate packets received and |S[k]| is cardinality of set S[k].

$$RD[0] = 1 - \sum_{k \neq 0} |S[k]|/N'$$

Methodology

- Assignment of receive_index values
 - Do not assign receive_index values for lost packets
 - Discard duplicate arrivals, i.e., no receive_index values for such arrivals

Result: Orthogonal to loss and duplication

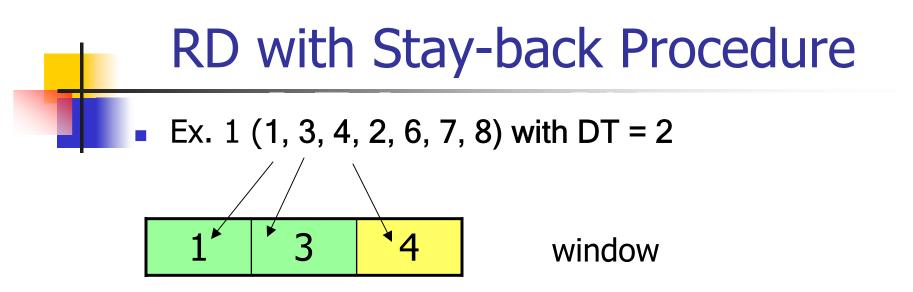
- Detection of lost packets
- Detection of duplicate packets

Methodology - Detecting lost packets

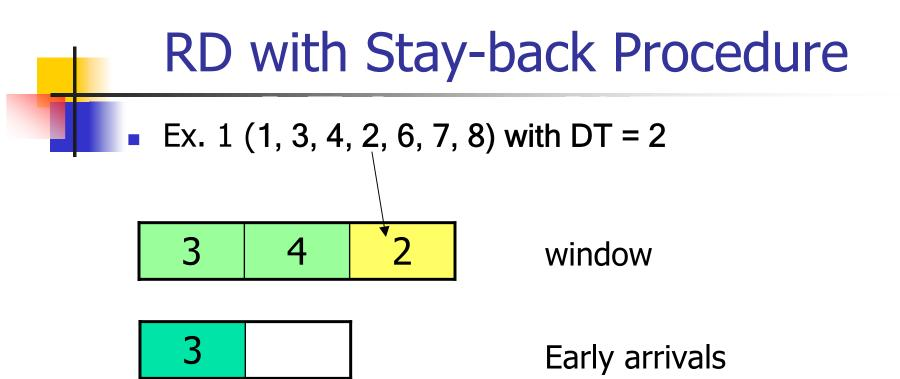
- A packet is lost, if it is not within next DT arrivals, w.r.t where it was in the ordered sequence
- Two detection methods:
 - Go-back DT:
 - RD is computed in real-time
 - For previous DT arrivals, receive_index values are reassigned and RD is computed again, only *if a packet is lost*
 - Stay-back DT:
 - RD is computed with a lag DT arrivals
 - Next DT arrivals are checked for any lost packets before assigning the current receive_index value

Methodology - Detecting duplicates

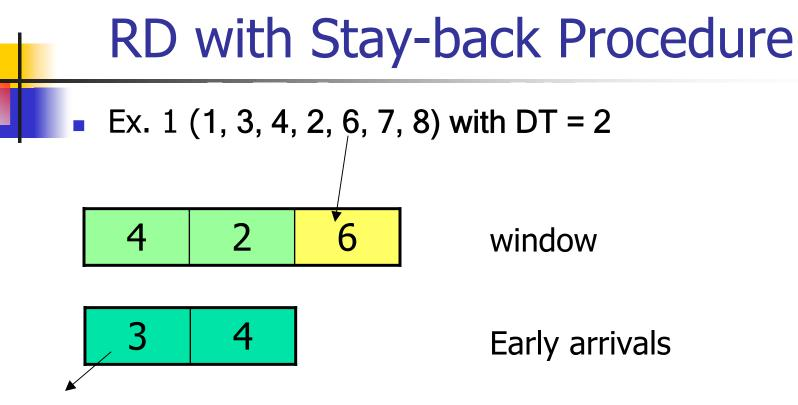
- A packet is duplicate, if it is among early arrivals
- Due to DT threshold on loss, the number of early arrivals to be recorded is DT for the worst case



Arrival	1	3	4		
Receive_index	1				
Displacement	0				

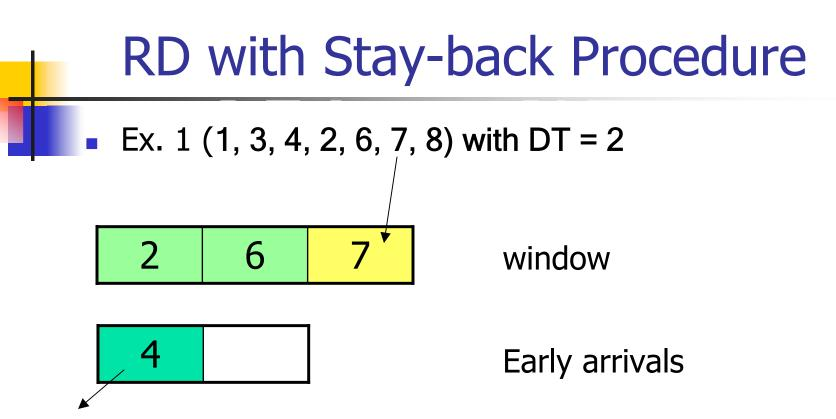


Arrival	1	3	4	2		
Receive_index	1	2				
Displacement	0	-1				



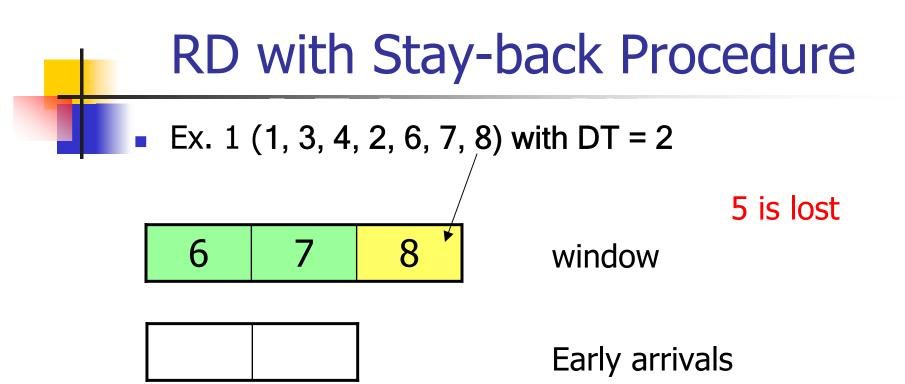
delete

Arrival	1	3	4	2	6	
Receive_index	1	2	3			
Displacement	0	-1	-1			



delete

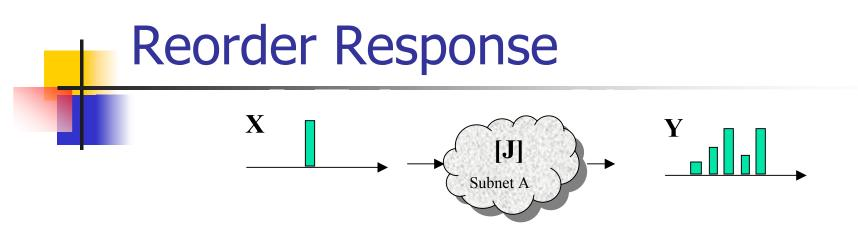
Arrival	1	3	4	2	6	7	
Receive_index	1	2	3	4			
Displacement	0	-1	-1	2			



Arrival	1	3	4	2	6	7	8
Receive_index	1	2	3	4	6	7	8
Displacement	0	-1	-1	2	0	0	0

Salient Features of RD

- As length of the sequence being evaluated increases, RD approaches the PDF of the packet displacement
- Orthogonal to loss and duplication
- Robustness Receive_index self correcting in presence of losses, burst losses, sense of proportionality
- Usefulness: Ex. Can be used for setting TCP parameter "dupthresh" dynamically
- Complexity:
 - Space complexity O(DT)
 - Computation complexity O(N)
- Broader applicability: Reorder Response



Reorder response of a network [J]:

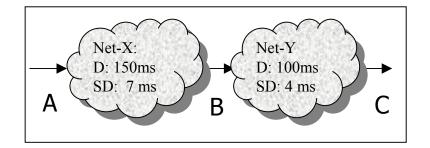
RD at the output of the subnet for a sequence of in-order packets

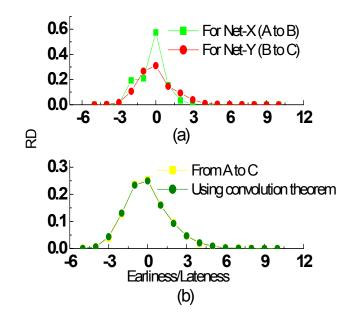
- A reorder response exists for a network in which the packet reordering is not based on packet sequence number.
- The reorder response depends on the distribution of inter-packet gaps and the network operating condition
- The reorder density Y at the output of the subnet for an out-of-order input packet sequence with RD X is given by Y = X * J
- Ref: Reorder Density A Metric for Packet Reordering, Piratla, Bare & Jayasumana. See also <u>http://www.cnrl.colostate.edu</u>

RD and Reorder Response

At steady conditions:

The reorder response J[k] of a network formed by cascading two subnets, with reorder responses J1[k] and J2[k] respectively, is given by the convolution of J1[k]and J2[k], i.e., J[k] = J1[k] * J2[k].





Resources

Our site http://www.cnrl.colostate.edu

- Algorithms
- Perl Scripts
- Java Applets
- Papers on Reordering
- Information on Work in Progress

Future

- Merge two drafts?
- A separate ippm draft ?
- An informational RFC
- Further publications outside IETF