

# SAM Overlay Protocol draft-buford-irtf-sam-overlay-protocol-01.txt

#### John Buford, Avaya Labs Research IETF 71

March 12, 2008

© Copyright 2008 John Buford

# Abstract

- The previously proposed Hybrid Overlay Multicast Framework uses a structured peer-to-peer overlay to connect peers in different types of multicast regions of the Internet.
- We use AMT (Automatic IP Multicast Without Explicit Tunnels) to connect peers in ALM (Application Layer Multicast) regions with peers in native multicast regions.
- Here we define the overlay messaging needed to support the multicast tree operations.
  - Intended to be <u>algorithm agnostic</u>
- One goal of this approach is to ensure that the SAM framework is compatible with the <u>P2P-SIP overlay</u>, which is still being defined.
- Another goal is to be <u>overlay agnostic</u> so that different overlay algorithms can interoperate in a single SAM (Scalable Adaptive Multicast) session.

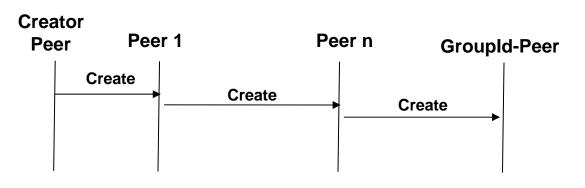
#### Topics

1.	Introduction	 3
2.	Tree Lifecylce Messages	 3
	2.1. Create Tree	 4
	2.2. Join	 4
	2.3. Join Accept	 4
	2.4. Join Confirm	 5
	2.5. Join Decline	 5
	2.6. Join Via AMT Gateway	 5
	2.7. JoinWithNativeLink	 6
	2.8. Leave	
	2.9. Leave Via AMT Gateway	 7
	2.10. Re-Form or Optimize Tree	
	2.11. Heartbeat	
з.	AMT Gateway Advertisement and Discovery	
4.	Peer Region and Multicast Properties Messages	
5.		
	5.1. P2PP Extension	
	5.2. Experimental Message	 9
6.	SAM Extension-Body	
7.	Message Encoding.	
8.	Change History	
9.	Security Considerations	
10	. IANA Considerations	
	. References	
	11.1. Normative References	 .11
	11.2. Informative References	
Au	thor's Addresses	
	ll Copyright Statement	
	tellectual Property	

© Copyright 2008 John Buford

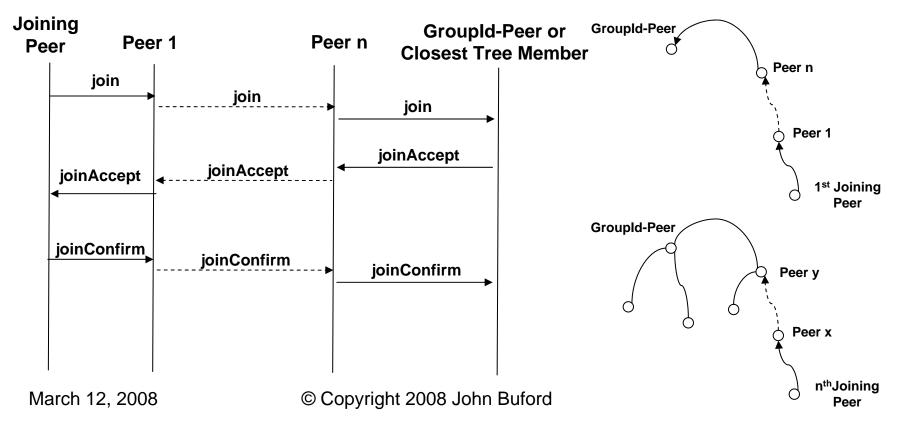
#### Create(PeerId, SessionKey, GroupId, Options)

- A new ALM tree is created in the overlay with the identity specified by GroupId. The usual interpretation of GroupId is that the peer with peer id closest to and less than the GroupId is the root of the tree. The tree has no children at the time it is created.
- The GroupId is generated from a well-known session key to be used by other Peers to address the multicast tree in the overlay. The generation of the GroupId from the SessionKey MUST be done using the overlay's id generation mechanism.
- Example: Create(peer-123,"John's meeting 2008-03-10", GroupId, [])

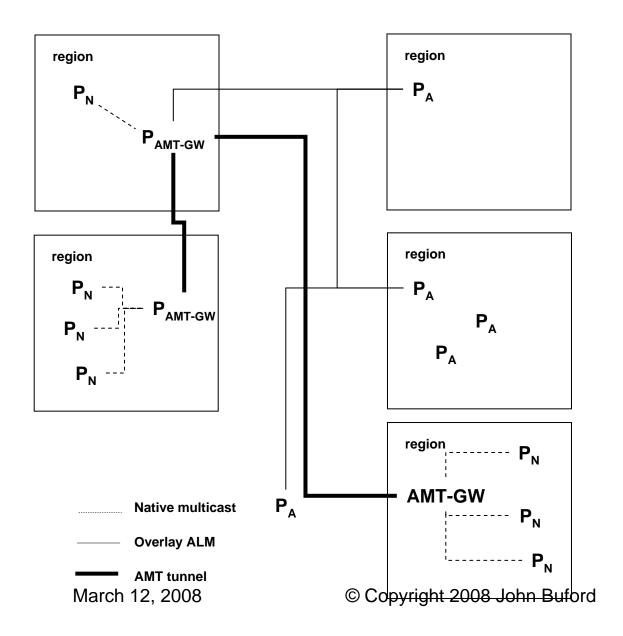


Join(Peerld, GroupId, Options) JoinAccept(ParentPeerld, ChildPeerld, GroupId, Options) JoinConfirm(ChildPeerld, ParentPeerld, GroupId, Options) JoinDecline(Peerld, ParentPeerld, GroupId)

- Causes the distributed algorithm for peer join of a specific ALM group to be invoked. If successful, the Peerld is notified of one or more candidate parent peers in one or more JoinAccept messages.
- The particular ALM join algorithm is not specified in this protocol.
- Multiple step approach permits joining peer to identify multiple candidates and then select one or more parents (could use multiple parents for redundancy)



#### ALM vs NM Tree Topology



- P<sub>N</sub> Peer in native multicast region
- P<sub>A</sub> Peer in ALM region
- AMT-GW host which acts as NM gateway to other AMT supported regions
- P<sub>A</sub> in same region in same group use some overlaybased mechanism to find closest PA parent node
- Note: AMT tunnels and NM paths are outside overlay routing

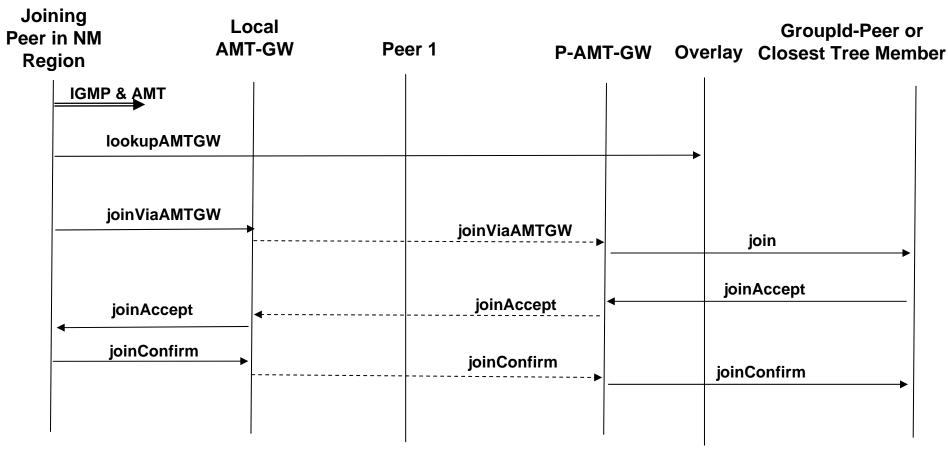
#### JoinViaAMTGateway(PeerId, AMT-GW, GroupId, Options)

- A request to create a hybrid native multicast connection for the specified PeerId peer to join the tree identified by the GroupId.
- The request is transmitted to one or more parent peer candidates and/or rendezvous peers for the specified group id, according to the usual join protocol in this overlay.
- If the parent peer is a P-AMT-GW (a peer which supports the AMT-GW interface), then after JoinAccept and JoinConfirm steps, instead of an overlay parent-child link, an AMT tunnel is formed using the AMT protocol from the P-AMT-GW to the specified AMT-GW to which the Peer is associated.
- If parent peer is a peer P-NM in native multicast region, then after JoinAccept and JoinConfirm steps, the tunnel is created between P-NM's AMT-GW and the specified AMT-GW, using the AMT protocol.
- If parent peer is a P-ALM, then the requested is propagated to other peers in the tree according to the join processing rules.

JoinViaAMTGateway(PeerId, AMT-GW, GroupId, Options)

- Request is transmitted to one or more parent peer candidates and/or rendezvous peers for the specified group id, according to the usual join protocol in this overlay
  - If the parent peer is a P<sub>AMT-GW</sub>, then a tunnel is formed using the AMT protocol from the P<sub>AMT-GW</sub> to the specified AMT-GW
  - If parent peer is a peer  $P_{NM}$  in native multicast region, then the tunnel is created between  $P_{NM}$ 's AMT-GW and the specified AMT-GW, using the AMT protocol
  - If parent peer is a P<sub>ALM</sub>, then the requested is propagated to other peers in the tree according to the join rules

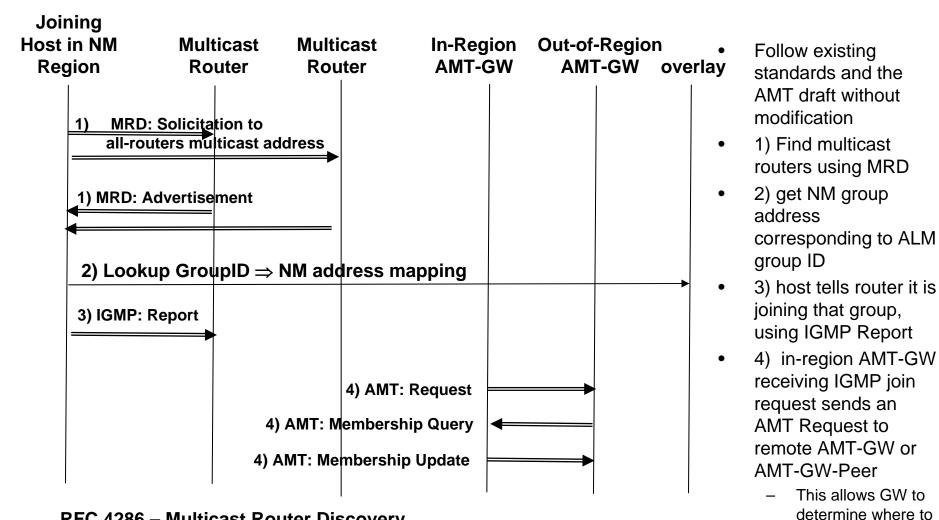
#### Join via AMT GW



Notes:

- Assume P-AMT-GW not already part of this session

#### Native Layer View (IPv4)



RFC 4286 – Multicast Router Discovery RFC 3376 – Internet Group Management Protocol

forward joins to

#### IeaveViaAMTGateway

- leaveViaAMTGateway(peer, AMT-GW, group\_id)
  - Peer is the peer requesting to leave the ALM group identified by group\_id.
  - AMT-GW is the ip address of the AMT gateway that the peer uses in its native multicast region
  - Request is transmitted the parent peer which is associated with the AMT-GW or provides that role
    - If the parent peer is a  $P_{AMT-GW}$ , then it removes the child from its AMT children list and may tear down the AMT tunnel  $P_{AMT-GW}$  to the specified AMT-GW if no other children are using it
    - If parent peer is a peer  $P_{NM}$  in native multicast region, then the tunnel is created between  $P_{NM}$ 's AMT-GW and the specified AMT-GW, using the AMT protocol

# joinWithNativeLink

- joinWithNativeLink(ChildPeer,ParentPeer,Group, Options)
  - ParentPeer and ChildPeer are either in same NM region or in two different NM regions with capability for AMT
  - Since media is passed via NM path, parent-child relationship is for control and membership management
  - Typical use is for a peer in NM region to access the local native multicast path for this group
  - This allows child to select specific parent peer, overriding selection based on the basic join method

# Reform(GroupId, { PeerId }, Options)

- Re-Form or Optimize Tree
- This triggers a reorganization of either the entire tree or only a sub-tree.
- It MAY include hints to specific peers of recommended parent or child peers to reconnect to.
- A peer receiving this message MAY ignore it, MAY propagate it to other peers in its subtree, and MAY invoke local algorithms for selecting preferred parent and/or child peers.

Heartbeat(PeerId1, PeerId2, GroupId)

- A node signals to its adjacent nodes in the tree that it is alive.
- If a peer does not receive a Heartbeat message within N heartbeat time intervals, it MUST treat this as an explicit Leave message from the unresponsive peer.
  - N is configurable.

#### Topics

1.	Introduction
2.	Tree Lifecylce Messages
	2.1. Create Tree4
	2.2. Join
	2.3. Join Accept
	2.4. Join Confirm
	2.5. Join Decline
	2.6. Join Via AMT Gateway
	2.7. JoinWithNativeLink
	2.8. Leave
	2.10. Re-Form or Optimize Tree
~	2.11. Heartbeat
з.	AMT Gateway Advertisement and Discovery
4.	Peer Region and Multicast Properties Messages
5.	Message Format
	5.1. P2PP Extension
	5.2. Experimental Message9
6.	SAM Extension-Body
7.	Message Encoding
8.	Change History
9.	Security Considerations11
10	. IANA Considerations
11	. References
	11.1. Normative References
	11.2. Informative References
A 111	thor's Addresses
	ll Copyright Statement
	tellectual Property
- I I I	correctate respersy

© Copyright 2008 John Buford

#### AMT GW Advertisement and Discovery

- Allows peer to disclose to other peers in the overlay their ability to act as a native-multicast gateway (as in AMT) for peers in a given region.
- We expect to use the P2P Publish and Lookup messages for this purpose.
- But to avoid collision with the semantics of those operations, we temporarily define shadow versions within the SAM extension.
- Publish stores an advertisement object for a peer with is an AMT gateway in the DHT for the overlay, under a given key.
- Operations
  - PublishAMTGateway(Peerld, Key, Region, Options)
  - LookupAMTGateway(PeerId, Key)
  - Peerld: the peer which is the AMT gateway
  - Key: the key by which other peers lookup the advertisement, details TBD. There can be more than one key.
  - Region: an id for a region, using some region identification scheme TBD. For example, the Autonomous System Number (ASN) could be used.[RFC 1930]

Peer Region and Multicast Properties Messages

- Peers can advertise the network region that they belong to and its native multicast properties if any. Similar to AMT Gateway advertisement and discovery, uses the DHT for lookup and publish.
- Operations
  - PublishPeerNMInfo(PeerId, Key, Options)
  - LookupPeerNMInfo(PeerId, Key)

#### Topics

1.	Introduction			.3
2.	Tree Lifecylce Messages			. 3
	2.1. Create Tree			
	2.2. Join			. 4
	2.3. Join Accept			
	2.4. Join Confirm			
	2.5. Join Decline			
	2.6. Join Via AMT Gateway			
	2.7. JoinWithNativeLink			
	2.8. Leave			
	2.9. Leave Via AMT Gateway		-	
	2.10. Re-Form or Optimize Tree			
	2.11. Heartbeat			
з.				
4.				
4	Peer Region and Multicast Properties Messages		-	- 7
5.	Message Format			. 9
	Message Format	 	•	.9 .9
5.	Message Format	 		.9 .9 .9
5.	Message Format 5.1. P2PP Extension 5.2. Experimental Message SAM Extension-Body	· · ·		.9 .9 .9 10
5. 6. 7.	Message Format 5.1. P2PP Extension 5.2. Experimental Message SAM Extension-Body Message Encoding	· · ·	•	.9 .9 .9 10 10
5. 6. 7. 8.	Message Format 5.1. P2PP Extension 5.2. Experimental Message SAM Extension-Body Message Encoding Change History	· · · ·		.9 .9 .9 10 10 11
5. 6. 7. 8. 9.	Message Format 5.1. P2PP Extension 5.2. Experimental Message SAM Extension-Body Message Encoding Change History. Security Considerations	· · · ·		.9 .9 10 10 11
5. 6. 7. 8. 9. 10	Message Format 5.1. P2PP Extension 5.2. Experimental Message SAM Extension-Body Message Encoding Change History Security Considerations IANA Considerations		-	.9 .9 10 10 11 11
5. 6. 7. 8. 9. 10	Message Format 5.1. P2PP Extension 5.2. Experimental Message SAM Extension-Body Message Encoding Change History Security Considerations IANA Considerations References		•	.9 .9 10 10 11 11 11
5. 6. 7. 8. 9. 10	Message Format 5.1. P2PP Extension 5.2. Experimental Message SAM Extension-Body Message Encoding Change History Security Considerations IANA Considerations References 11.1. Normative References		· · ·	.9 .9 10 10 11 11 11 11
5. 6. 7. 8. 9. 10 11	<pre>Message Format</pre>			.9 .9 10 11 11 11 11 11
5. 6. 7. 8. 9. 10 11	Message Format 5.1. P2PP Extension 5.2. Experimental Message SAM Extension-Body Message Encoding Change History Security Considerations IANA Considerations References 11.1. Normative References 11.2. Informative References thor's Addresses			.9 .9 10 11 11 11 11 11 11 11
5. 6. 7. 8. 9. 10 11 Aut	<pre>Message Format</pre>			.9 .9 10 11 11 11 11 11 11 11 12 13

© Copyright 2008 John Buford

# Message Format

- We propose a new message be added to the 18 existing message types:
  - P2PP-Msg = ... | Experimental
- Experimental Message
  - Experimental = Common-header
  - Peer-Info
  - Certificate-Sign-Request
  - Password
    - Extension-Name
      - Extension-Body
- Extension-Name = SAM | ...
- Extension-Body = extension-specific

# SAM Extension Body

- The extension-body used by the SAM extension to P2PP is as follows.
- Extension-Body = Extension-Message-Type | Arguments | Options
- Extension-Message-Type =
  - CreateTree | Join | JoinAccept | JoinConfirm | JoinDecline | JoinViaAMTGateway | JoinWithNativeLink | Leave | LeaveViaAMTGateway | Heartbeat | PublishAMTGateway | LookupAMTGateway | PublishPeerNMInfo | LookupPeerNMInfo | Reform
- Arguments = PID | GroupId | Key | SessionKey | AMT-GW
  PID = PeerId | AdjacentPeerId | ChildPeerId | ParentPeerId
- Options = {Option}\*
- Option = Name, Value

#### Discussion